

Investment Aim

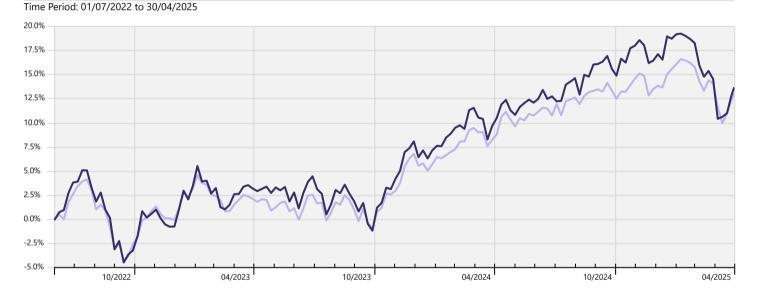
The Portfolio is designed to provide risk adjusted returns. It aims to achieve capital appreciation and reduce investment risk through diversification across asset classes and geographies.

This portfolio is managed to maximise risk adjusted returns within a target volatility range of 8.3-11.8% over rolling 10-year time periods. This is not guaranteed, and actual volatility may fluctuate outside of these boundaries.

Ranking the risk on a scale of between 1 and 10, where 1 is the lowest, Fairstone place this portfolio as 5.

The Portfolio is likely to be predominantly invested in fixed income and equities.

Investment Growth

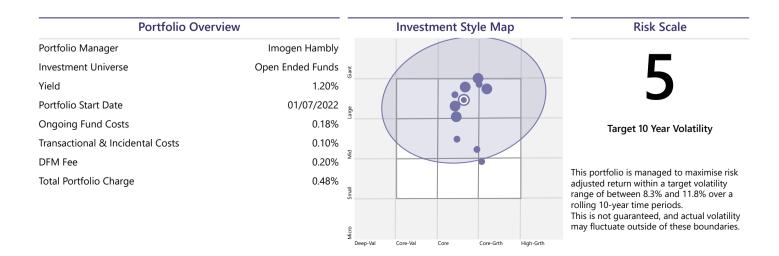


- Fairstone Responsible Passive 5

13.7% — IA Mixed Investment 20-60% Shares

13.1%

| Cumulative Performance | | | Calendar Year Returns | | | | | | | |
|-----------------------------------|--------|---------|-----------------------|-----------------------------------|-------|------|------|-------|------|------|
| | 1 Year | 3 Years | 5 Years | | YTD | 2024 | 2023 | 2022 | 2021 | 2020 |
| Fairstone Responsible Passive 5 | 4.02% | _ | | Fairstone Responsible Passive 5 | -2.12 | 7.46 | 8.88 | _ | _ | _ |
| IA Mixed Investment 20-60% Shares | 4.01% | 7.79% | 22.30% | IA Mixed Investment 20-60% Shares | -0.27 | 6.18 | 6.86 | -9.67 | 6.31 | 3.49 |





Portfolio Managers Market Commentary

April saw heightened volatility in global markets, driven by aggressive US trade policy announcements. Early in the month, President Trump outlined sweeping trade tariffs on almost every other country, including a base tariff of 10%, plus additional 'reciprocal' tariffs on select nations. Although exemptions for certain electronic product and a temporary pause on some reciprocal tariffs moderated the initial impact, economists have been quick to downgrade their growth outlooks for 2025.

From a market perspective, the first few days of the month were characterised by severe stress, with all major global indices falling sharply on news of tariffs. As the month progressed, many regions saw recoveries, though fluctuations in currency markets added to volatility. The global equity index closed down 2.6% in GBP, with negative returns from the U.S. weighing on the index.

Through the month, data showed U.S. GDP contracted by 0.3% in Q1, although underlying consumer spending remained robust. Inflation remained moderate through March due to lower energy and airfare costs but is set to rise notably midyear as tariffs push up prices. Despite economic softness, the Federal Reserve signalled caution, focusing on sticky core inflation pressures and indicating potential rate cuts would not occur before Q4.

In Europe, Q1 GDP growth improved slightly to 0.4%, driven by consumer spending and an acceleration in export activity ahead of US tariffs. Inflation remained subdued across the region, supporting the European Central Bank's continued accommodative stance. UK inflation eased to 2.6% in March, though a rebound is anticipated in April due to higher regulated utility prices and rising labour costs. The Bank of England is expected to continue its cautious policy easing.

Market volatility extended to bond markets, where changing trade policies led to fluctuations in interest rate and inflation expectations. Despite elevated intra-month moves, government bond yields generally edged downwards, supporting bond prices. The global bond index gained 1.0%.

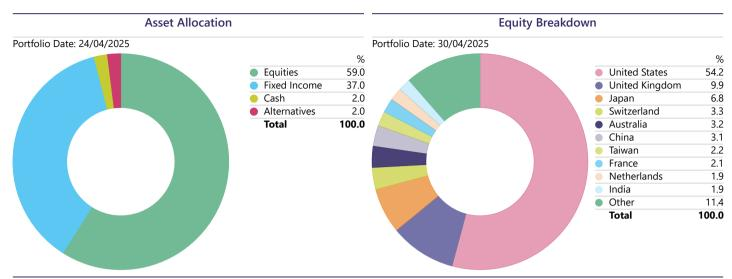
In currencies, the US dollar weakened amid growth concerns and uncertainty about longer-term demand for US assets, while safe-haven assets such as gold gained significantly, reflecting heightened investor caution amid persistent traderelated uncertainties.

Looking ahead, unpredictable trade policies, ongoing inflationary pressures, and divergent fiscal responses are expected to sustain market volatility. Investors are advised to focus on diversification across geographies and asset classes while maintaining flexibility to adapt to evolving conditions.

Against this backdrop the portfolios generally returned losses, with U.S. and Emerging Market equity allocations weighing heavily on growth. While U.S. equities rebounded strongly in USD terms, for GBP investors, the weakening of the dollar hampered returns from the region, with the *Amundi MSCI USA SRI Climate Paris Aligned* fund falling 5.2%. Our holding in the *L&G Healthcare Breakthrough UCITS ETF* was another notable detractor through the month, falling 3.9%, again weighed on by movements in USD/GBP. Elsewhere, regional equity diversification proved beneficial, with sustainability related tilts adding value in both Europe and the UK. Fixed income allocations continued to provide protection – particularly those to UK government bonds and global green bonds. Once again, our holding in the *WisdomTree Core Physical Gold* provided an effective hedge to equity market volatility, rising 2.4% through the month.

Portfolio Manager

Imogen Hambly



Portfolio Breakdown

| | Sub Asset Class | Portfolio Weighting % |
|--|-------------------------|-----------------------|
| Equities | _ | 59.00 |
| Amundi MSCI EurSRICImtPrsAlgd IG C | European Equity | 5.00 |
| Amundi MSCI Jpn SRI ClmtPrsAlgd IG C | Japanese Equity | 2.80 |
| Amundi MSCI Pac Ex Jpn SRICImtPrsAlgdIG | Asia Pacific Equity | 2.80 |
| Amundi MSCI UK IMI SRI Clmt PrsAlgdIGGBP | UK Equity | 5.00 |
| Amundi MSCI USASRICImtParisAligned-IG(C) | US Equity | 19.60 |
| L&G Clean Energy ETF USD Acc | Global Equity | 1.50 |
| L&G Clean Water ETF | Global Equity | 1.50 |
| L&G Healthcare Breakthrough ETF | Global Equity | 1.20 |
| Vanguard ESG Em Mkts AllCpEqIdxInsPI£Acc | Emerging Markets Equity | 5.60 |
| Vanguard ESGScrnDevWldAllCpEqIdxInsPIAcc | Global Equity | 14.00 |
| Fixed Income | _ | 37.00 |
| Amundi Global Corp Bd 1-5Y ESG ETF DRH£C | Global Fixed Income | 8.00 |
| iShares \$ TIPS 0-5 ETF GBP H Dist | Global Fixed Income | 2.50 |
| iShares Green Bd Idx (IE) D Acc GBP H | Global Fixed Income | 8.00 |
| iShares UK Gilts 0-5yr ETF GBP Dist | UK Gilts | 2.50 |
| UBS(Lux)FS Sust Devpmt Bk Bds H GBP Adis | Global Fixed Income | 4.80 |
| Vanguard ESG Glb Corp Bd Idx Ins PI£HAcc | Global Fixed Income | 8.00 |
| Vanguard U.S. Govt Bd ldx Ins Pl £ H Acc | Global Fixed Income | 1.60 |
| Vanguard UK Govt Bd Idx Ins Pl £ Acc | UK Gilts | 1.60 |
| Alternatives | - | 2.00 |
| WisdomTree Core Physical Gold | Commodities | 2.00 |
| Cash | _ | 2.00 |
| BlackRock ICS Stlg LiqEnvtlyAwr Prem Acc | Cash & Money Market | 1.75 |
| CASH | Cash & Money Market | 0.25 |

Target Market

Access to the portfolios is only available to investors on the recommendation of a financial adviser and it is the role of the adviser to determine the appropriateness and suitability of the portfolio to each investor's own personal needs, objectives and preferences.

Type of investors: Given the nature of non-complex UCITS funds the service is suitable for retail investors, professional clients and eligible counterparties. The service is predominantly designed for the use of retail investors.

Investors' knowledge and experience: Investors with basic, informed or advanced knowledge and experience of capital markets and investment risks and of funds and their characteristics.

Clients' financial situation with a focus on the ability to bear losses: Investors have a tolerance to fluctuations in capital invested and potential capital loss.

Clients' risk tolerance and compatibility of the risk/reward profile of the product with the target market: Due to the volatility of the markets in which the service may invest e.g. equity, bond and property markets the service has a risk and reward profile that is compatible with clients who have a risk tolerance aligned to the Investment Aim of the portfolio. Investors should be willing to accept price fluctuations in exchange for the opportunity of possible higher returns.

Clients' objectives and needs: Depending on the duration of the investment the portfolio may be suitable for clients who have a medium-term investment horizon (at least 5 years).

Clients who should not invest (the 'negative-target market'): This portfolio is deemed incompatible for clients who require full capital protection and/or are seeking on-demand full repayment of the amounts invested or who are fully risk averse/have no risk tolerance.

Important Notices

This factsheet is for illustrative purposes only. Investments linked to this model portfolio may not exactly replicate the model portfolio described due to differences in timing of the initial investment or rebalancing differences resulting from minimum transaction size limits or fund availability on the platform or provider.

Please note that platform and financial advice fees are not included.

Where we have provided commentary on specific companies, this commentary is not investment research as defined by the Financial Conduct Authority and has not been prepared in accordance with legal requirements designed to promote the independence of research

Nothing in this document should be deemed to constitute the provision of financial, investment or other profession advice. Responsibility for assessing the suitability of financial products remains solely with the financial adviser.

The information in this document was prepared on the date shown below and is believed to be correct but cannot be guaranteed. The value of investments and the income from them can go down as well as up and investors may not recover the amount of their original investment. The sterling value of overseas investments, and the income from them, will fluctuate as a result of currency movements. Past performance is not a guide to future performance.

Fairstone Private Wealth does not offer tax advice; the tax treatment of investments depends on each investor's individual circumstances and is subject to changes in tax legislation.

Fairstone Private Wealth Ltd. is authorised and regulated by the Financial Conduct Authority (FRN: 457558). Registered in England and Wales no: 05869447. Part of the Fairstone Group Limited. Registered in England and Wales no: 06599555. Registered Office: 8 Camberwell Way, Doxford International Business Park, Sunderland, SR3 3XN